







Composite Door Collection

Don't compromise, go composite


We don't believe in compromising on quality.

We've brought together materials to give you the very best in strength, easy maintenance, security, and weather resistance.

Oh – and great looks as well.

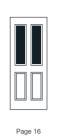
Behind that rather scientific-sounding name, you'll find the latest technology and design in doors. When you're indoors you'll enjoy loads of style, strength and security.







MOULDED DOORS





Page 18







Page 28



Page 32




Page 33











Page 19










Page 54

CONTEMPORARY DOORS









Page 12



Page 24



Page 25



Page 26

Page 8 Page 10




Page 30

Page 31



Page 11







Page 46

APPENDICES

COLOUR





Page 60

GLAZING

Page 58

FURNITURE





SECURITY



Page 64

ECO FRIENDLY



Page 66

QUALITY



Page 67








1 Square







Curve







Glass Designs



Zinc Art Abstract (no pattern required)



Art Clarity Brass or Zinc (no pattern required)



Crystal Diamond (only on Stippolyte)



Murano Black, Blue, Green or Red



Enfield (no pattern required)



Staxton (no pattern required)




Flair (no pattern required)



Finesse (no pattern required)

Glass Designs





Darkwood

Finesse (no pattern required)





Zinc Art Elegance (no pattern required)









Staxton (no pattern required)

3 Diamond








Glass Patterns






Elegant Individual Expression

Express your personal style - inside and out - through our premium colour palette, and elevate your door to a real property feature.



See page 58 for our Colour Guide.

14



2 Panel 2 Square



Colours



























Glass Designs





Crystal Harmony Blue, Green, Red or Frost











16





















ALTERELECT CONTRACTOR

2 Panel 2 Arch







2 Panel 2 Angle

















Glass Designs



3 Drop Diamond Blue, Green or Red



Blue, Green, Red or Frost









18









Murano Black, Blue, Green or Red



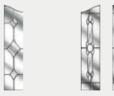


Glass Designs















Crystal Harmony Blue, Green, Red or Frost





19




Light Detail Privacy

Our premium glass options add character to your door and light to your home, while still providing complete privacy.



See pages 60–61 for our Glazing Patterns and Backing Glass.

22



3 Square



Colours



Darkwood



Twin Side



Colours





Glass Designs







Flair (no pattern required)







Finesse (no pattern required)

























Enfield (no pattern required)







Staxton (no pattern required)

Glass Designs



Crystal Diamond (only on Stippolyte)



Darkwood





Black, Blue,



















Zinc Art Abstract





Art Clarity

Brass or Zinc (no pattern required)





4 Square



Colours





Glass Designs





































































3 panel 1 square



Colours



























Glass Designs







Reflections (no pattern required)













Circle



Colours





















Mid Square



Colours

















Black Brown Grey





Glass Designs

30





Crystal Bohemia Blue, Green, Red or Frost































Crystal Harmony

Blue, Green, Red or Frost



















Glass Designs





Zinc Art Abstract

(no pattern required)







Enfield (no pattern required)



Art Clarity Brass or Zinc (no pattern required)



2 Panel 1 Square



Colours





















2 Panel 1 Arch



Colours



















2x3 Drop Diamond Blue, Green, Red



Crystal Diamond (only on Stippolyte)



Crystal Harmony Blue, Green, Red or Frost













Crystal Bohemia Blue, Green, Red or Frost





Murano Blue, Green, Red or Black









Enfield (no pattern required)



Glass Designs



Crystal Bohemia Blue, Green, Red or Frost







Zinc Art Elegance (no pattern required)



Staxton (no pattern required)

Glass Designs





Brass Art Clarity (no pattern required)



Zinc Art Elegance (no pattern required)



Zinc Art Abstract (no pattern required)

2 Panel 1 Grill








Glass Patterns





Cottage Long




Colours











4 Panel

6 Panel


Cottage

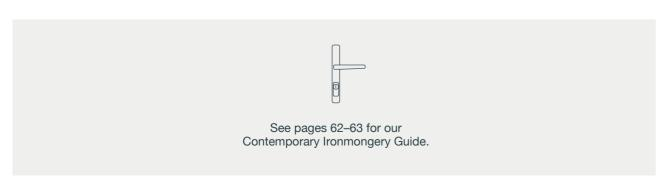












38

2 Panel Sunburst



Colours





Glass Patterns



Customised Creative Secure

Whatever furniture you choose for your door, we guarantee it will be made to the highest possible standards.



See pages 62–63 for our Contemporary Ironmongery Guide.



4 Panel 1 Arch



Colours

























2 Panel 4 Square



Colours





































Black Brown Grey



Murano Blue, Green, Red or Black











Crystal Bohemia Blue, Green, Red or Frost





Crystal Harmony Blue, Green, Red or Frost



Zinc Art Elegance (no pattern required)





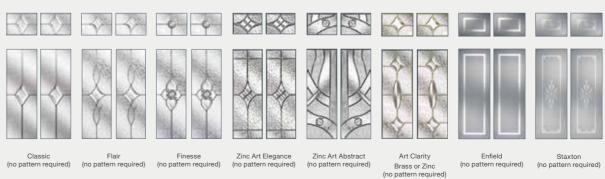




Art Clarity Brass or Zinc (no pattern required)

Staxton (no pattern required)

Glass Designs



Mid 3 Square



Colours





























Glass Designs











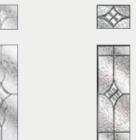


































Mid 3 Square, Cream, Long Bar Handle, Flair Glass



Cottage Halfglaze



Colours























4 Panel 2 Square



Colours























Glass Designs





Crystal Diamond (only on Stippolyte)



Crystal Harmony Blue, Green, Red or Frost































Crystal Bohemia Blue, Green, Red or Frost



Murano Blue, Green, Red or Black







Enfield (no pattern required)



Glass Designs

















Zinc Art Elegance (no pattern required)







Brass or Zinc





Staxton (no pattern required)



2 Panel 2 Square 1 Arch









4 Panel Sunburst



Colours







Murano Black, Blue, Green or Red























Glass Designs and Patterns



51






Zinc Art Elegance (no pattern required)





Sidepanels

Choose from either our GRP, composite range with a high-density, foam-filled core, or our warm-edged spacer bar, argon gas-filled glazed units.



Composite Side Panel







Glazed Side Panel Argon-filled low E glass units. Colours



























54



Art Clarity





Abstract (no pattern required)





Art Clarity

Brass or Zinc (no pattern required)







Glass Patterns



Technical Appendices

There are many unique features on a Genuine Door-Stop door that you won't find elsewhere.

COLOUR









GLAZING

age 58

P

FURNITURE








ECO FRIENDLY

QUALITY








Colour Options

Please note: woodgrain colour both sides option is only available in certain styles.

The doors in our collection are available in a diverse range of colours (both sides) to suit the character of your home.

Door Colours



Frame Colours



Colour Coding



Our colour-coded range of weather bars and thresholds are fitted to blend seamlessly with your new door.

Black Brown Doors



Our doors are now available with the in-demand black brown foiled outer frame.

Glazing

The range of glass options add character to your door and light to your home, whilst still offering you complete privacy.

Satin Glass




Added to our 'patterned glass' range, satin glass makes a perfect option for modern properties.

Solid Grids




Our two-panel, one-grid door designs feature a solid internal grid. This means that when your eye glances across the glazed panel, you don't see the inside of a glazing cassette – you see the effect that you would get if the door had nine separate pieces of glass.

Don't Replace – Reglaze



Our replaceable cassette system means that in the event of breakage, or if your glass unit breaks down and becomes misty, you can simply and easily change the glass without replacing the door.

Glazing Patterns and Backing Glass



Contemporary Furniture







Long Bar Handle



Pull Escutcheon OR same handle inside



Bow Handle





Pull Escutcheon OR same handle inside



Classic



Central Knob





Square



Square Bar Handle (offset)



Pull Escutcheon



Handleless





Pull Escutcheon



Handleless Option

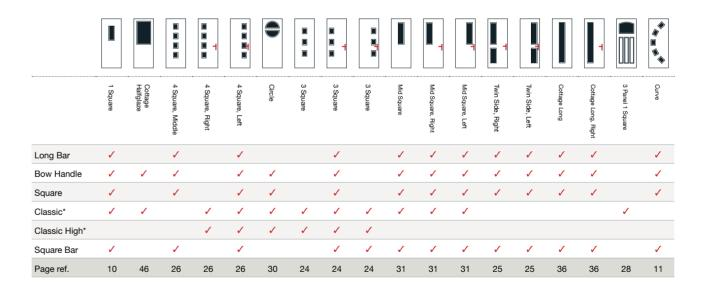


High Lock Option



Availability by Door Style

													•	* * *				
	2 Panel 2 Arch	2 Panel 2 Angle	2 Panel 2 Square	4 Panel 1 Arch	2 Panel 1 Arch	2 Panel 1 Square	2 Panel 2 Square 1 Arch	6 Panel	4 Panel 2 Square	4 Panel Sunburst	2 Panel 1 Grill	2 Panel Sunburst	Diamond	3 Diamond	4 Panel	Cottage	Mid 3 Square	2 Panel 4 Square
Long Bar				1				1	1	✓			✓	1	1	1	1	
Bow Handle	1	✓	1	1	1	1	1	✓	✓	✓	✓	✓	✓	1	1	✓	✓	✓
Square								1					✓	1	1	✓	/	
Classic*	1	1	1	1	1	1	1	1	✓	✓	1	✓	✓		✓	/		✓
Classic High*	1	✓	1	1				1	✓	✓			1		1	1		
Square Bar				✓				✓	✓	✓			✓	1	1	1	✓	
Page ref.	18	16	19	42	33	32	50	-	47	51	34	39	8	12	-	38	44	43





*Our classic furniture suite is also available in a high position.

63

Handleless suite available on all styles.

Locks & Security

We know a secure door is important to our customers, and that's why our range of locks, cylinders and handles adhere to the highest accreditations and industry standards. The combination of these locks and a reliably strong structural frame make our doors unrivalled in terms of the peace of mind they offer.

Yale TS007 3 Star Handle/ Cylinder Combination Option



Yale's superior cylinder and platinum handle combination is accredited with the coveted TS007 3* BSi Kitemark – the most secure available for composite doors and locks Subjected to extensive tests, it can resist anything the most determined burglar can throw at it.

Yale Lockmaster



Developed and tested to deliver superior security and ease of use. British made and featuring a combination of hooks and anti-lift bolts for proven and reassuring protection.

Ultion Sold Secure Diamond Option



The Ultion cylinder has passed all major British standards test for security without the need for cylinder protectors or extra secure door handles. These tests include the highest TS007 standard (3 star) and the extended Sold Secure Diamond test, which is more rigorous and designed by the Master Locksmith Association.

Secure Guarantee (on Ultion Locks)



In the unlikely event that you're burgled and the intruder gains entry by snapping the Ultion cylinder you'll get a £1000 compensation and the door repaired or replaced. Activate your guarantee together for free at www.door-stop-doors.co.uk.

GU Slam Lock



All solid core doors fitted with contemporary hardware include the GU Slam Lock, featuring bolts that engage the moment the door is closed.




Secured by Design



If anyone knows about security, it's the Police. Our Secured by Design option meets their national standard for safer homes. It's not only Police-approved - it's recognised by many insurance companies. So as well as enjoying an added sense of safety, you could get a discount on your home insurance cover, too.

Yale Conexis



The Yale Conexis Smart Door Lock puts you fully in control giving you the freedom to secure your home without the need for a key. Configure, control and unlock your Smart Door Lock from your smartphone via our secure Bluetooth app.

Eco Friendly

All of Door-Stop's doors exceed the current Building Regulations for energy efficiency.





Bespoke Energy Rated Doors

Every Door-Stop door is issued with a bespoke energy rating certificate – based on expert data from the Build Research Establishment and accredited by the British Fenestration Ratings Council (BFRC).

Green doors – now available in every colour

We have always used a calcium zinc-based compound in the extrusion of the door frame, because it's much kinder to the planet than lead-based additives.

Reducing our carbon footprint

Door-Stop doors are made right here in the UK, with carefully planned delivery routes to cut down the amount of fuel we use.

GRP – The Longest Product Lifespan

Door Type	Expected Life	Maintenance
Softwood Door	25 Years	Paint, 5 Years
Hardwood Door	35 Years	Paint, 5 Years
Steel Composite Door	30 Years	Wipe Clean
PVC Composite Door	25 Years	Wipe Clean
GRP Composite Door	35 Years	Wipe Clean
PVC Panel Door	20 Years	Wipe Clean

Quality

The combination of a reliably strong structural frame and the very highest quality locking systems, make our doors simply unrivalled in terms of the security and peace of mind they offer.



Weather Tested



The average rainfall in the UK is between 700mm a year in East Anglia and 3,000mm a year in the Scottish Highlands.* We've designed our doors for maximum resilience against the extremes of the British climate.

— WATERTIGHTNESS — Tested in accordance with BSEN 1027 — AIR PERMEABILITY — Tested in accordance with BSEN 1026 — WIND RESISTANCE — Tested in accordance with BSEN 12211

Edged Detail



Every sightline of your door is considered. On the hinge edge of all doors, we apply a grained trim and then countersink the hinges for a perfect, flush finish. All Genuine Door-Stop doors carry an official stamp on the hinge edge near the bottom of the door.

Information provided by HAPM and BRE *Meteorological Office Statistics 67



All the information in this brochure is provided for guidance only and is given in good faith, but without warranty or guarantee of any kind, whether implied or expressed.

Our policy is to continually improve products. Therefore methods, materials and changes of specification may be made from time to time without prior notice.

Colour samples printed in this publication should only be used as a guide and are as accurate as our printing process allows.

Glass images are reproduced and the © copyright of Pilkington plc.

All other images are the © copyright Door-Stop International Ltd, a Masonite Company.

February 2019